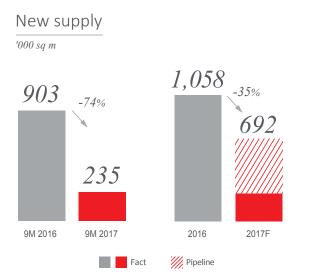
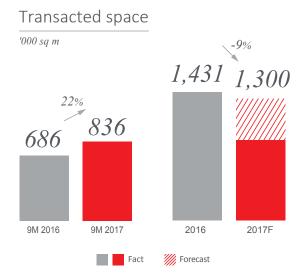


Moscow & Moscow region warehouse market

- Moscow region warehouse completions in Q3 2017 were 35,400 sq m. Thus, 9M 2017 warehouse completions reached 235,000 sq m, down 74% YoY.
- The total annual volume is expected at 692,000 sq m, 35% lower than in 2016.
- Take-up in Moscow region amounted to 362,000 sq m in Q3 2017, 54% higher YoY. The year-to-date take-up totaled 836,000 sq m, 22% higher than in 9M 2016.
- In 9M 2017, retail and manufacturing companies were the main demand drivers, accounting for 47% and 22% of the take-up respectively.
- The vacancy rate on the warehouse market reached 9%* at the end of Q3, 1.5m sq m of the total stock of 16.6m sq m. The vacancy rate has declined by 0.1 ppt
- Average asking rents in new deals in Moscow region remained in the range of RUB3,000 RUB3,600 sq m per year (triple net).





Base rents

RUB/sq m/year



600₽ 4,000₽

Vacancy rate

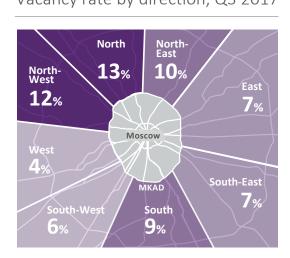
9.1% 9.0% 8.5%

Q2 2017


Q3 2017

2017F

Vacancy rate by direction, Q3 2017



Key Class A deliveries, 9M 2017



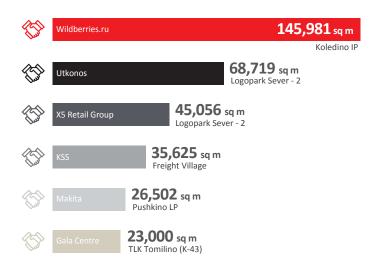
st JLL has revised the methodology for the calculation of the total supply, which has adjusted vacancy rate figures as well.

^{**} The level of rents for new deals

Demand by business sector and location

By business sector By location 47% North Retail North-North-22% West Manufacturing 14% East West Distribution 11% Юго-South-8% Logistics Восток West 6% Others South

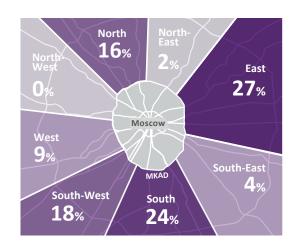
Major deals, 9M 2017



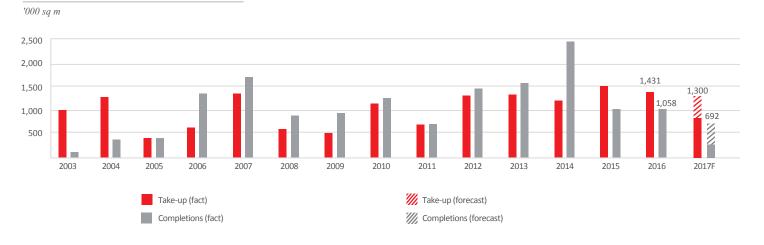
Key projects announced for 2017



Pipeline distribution by location, Q4 2017



Supply and demand dynamics



Contacts:

Olesya Dzuba olesya.dzuba@eu.jll.com

